Controllers Ltd

מצג בקרה בע"מ

Email: psk@psk.cc Website: www.pskh.co.il 03-5596211 פקס. 03-5583726 (3-5596602 טל. 58151 המרכבה 25, ת.ד.

HKM

בקר גובה נוזל רב מתחי

- Monitors one or two levels of conductive liquids.
- Sensitive adjustment from $4.7k\Omega$ to $100k\Omega$.
- Controls in conductive or non-conductive containers.
- One level regulated option.
- LED indicates state of relay.
- Multi voltage.
- Fast connection pluggable terminal blocks.

Operating

Controls of maximum and/or minimum levels of conductive liquids such as; (tap water, sea water, waste water, chemical solutions, coffee etc). The principle is based on measurement of the apparent resistance of the liquid between two submerged probes. When the measured value is lower than the present threshold on the unit front face, output relay changes state. To avoid electrolytic phenomena, an AC current flows across the probes. The output relay changes state when the level of liquid reaches the maximum electrode, with the minimum electrode submerged. It returns to its initial state when the minimum probe is no longer in contact with the liquid. The probe wire (max length 100 meters) does not have to be screened, but avoid mounting it in parallel with the power supply wires. A screened wire can be used, with the screening connected to the common.

One level emptying control

(H) And (C) terminals connected, a single probe (L) used. When probe (L) immersed, relay energizes, pump is ON, and red LED lit.

Two level emptying control

When the liquid in the tab reaches probe (H): relay energizes, alarm ON, and red LED lit. When the liquid level falls below probe (L) relay de-energize and red LED extinguishes.

General specifications

- Power supply: multi voltage
- Supply tolerance: +10% / -15%
- Frequency: 50 / 60Hz
- Power consumption: 2.4 VA
- Duty cycle: 100%
- Sensitivity range 4.7kΩ to 100kΩ
- Display: LED red indicates relay energize.
- Probes: cable length max 100m
- Protection class open air: IP20
- Protection class enclosed: IP40
- Self-extinguishing plastic housing UL V0 acc IEC 529
- Mounting position: on DIN-rail TS 35 according to EN 50022
- Terminal: pluggable acc IEC 60947-7-1, IEC 60998-1
- Terminal Capacity:1x4mm² without multicore cable end

1x0.5 to 2.5mm² with/without multicore cable end

Output circuit

- Relay: 1 C/O
- Rated voltage: 250 Vac
- Switching capacity ac: 2000 VA (8A / 250V) COS Ψ = 1
- Switching capacity dc: 3 A 30 Vdc
- Max switching capacity ac: 10 A
- Mechanical life: 1 x 10⁶ operations
- Electrical life at 1000 VA COS φ=1: 200.000 operations

Environmental conditions

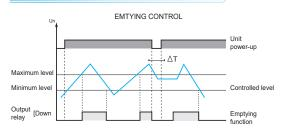
- Permissible ambient temperature: -20°C....+50°C
- Storage temperature: -25°C....+70°C
- Transport temperature: -25°C....+70°C
- Relative humidity (acc. IEC 721-3-3 CLASS 3K3): 15% to 85%
- Vibration resistance (acc. IEC 68-2-6): 10 TO 55 H



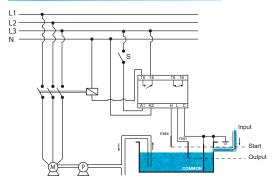
Dimensions & weight

- Width: 34 mm
- Height: 88 mm
- Depth (excl. DIN-profile): 67 mm
- Weight: 190 gram

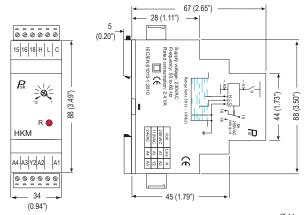
Connections



Function



Dimensions



CAUTION!



24 VAC INPUT IS NOT ISOLATED.
PLEASE BE SURE CONNECT A3
TO GROUND WHEN GROUNDED
INPUT SUPPLY BEING USE.



Ordering information



Volt	Line~	N
240VAC	A1	A2
110VAC	Y1	Y2
24VAC	A4	A3



